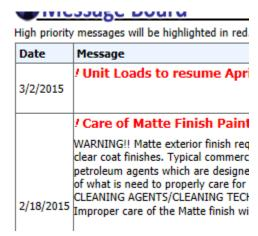
There are 2 ways for your dealership to order Sales Brochures on Key Express:

- 1. The dealer sales department can place the order with your dealership's parts department.
- 2. The dealership administrator can create a user name and password for a dealership sales representative to order Brochures through Key Express. If using this option, administrator must set the user up as a "contact person" and give the security "order dealer parts".
- 1. Once logged in, select "New parts Order"





2. Check "Stock Order" then "Create Order"

Create new parts order
Dealership:
VIN or serial: Stock order?:
Enter the complete VIII number.
Create order
Messages and Warnings

For help with creating parts orders, contact Customer Service at (866) 425-4369 or dealerservice@keystonerv.com

3. Select "Sales Brochures"

Kevstone RV Sales Brochures, Alpine, Avalanche, Big Sky, Bullet, Cabana, Cambridge, Carbon, Challenger, Clearwater, Cougar, Dealer Stock Parts, More...

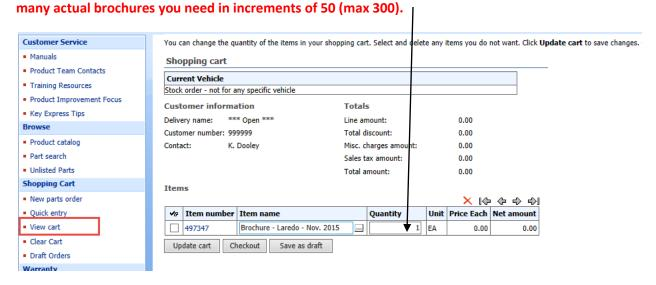
Select your product



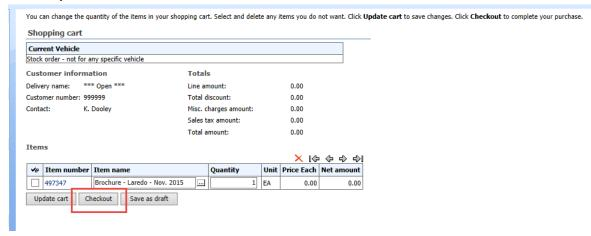
Select "Add to Cart"



When you have completed your brochure selections, select View Cart. Change the quantity to how

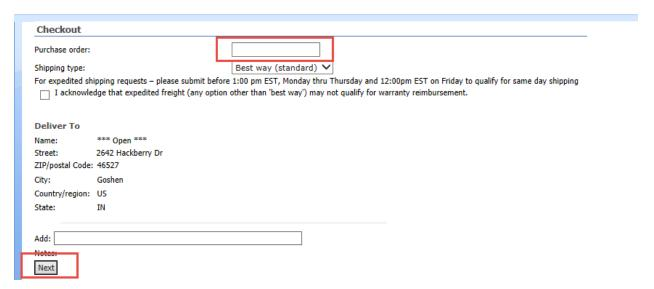


4. Confirm your selections and click "Checkout".

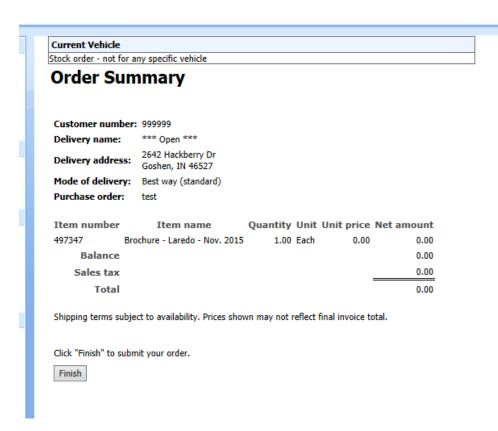


5. Enter a PO number (tracking purposes only, Sales brochure will be sent at no charge) change the shipping method if desired. Note: Anything other than "Standard" shipping will be charged to the dealership and is non –refundable.

Add notes, if necessary, and click next



You will see an order Summary. Click on Finish.



You will then see an order number for your reference.